

CBSE/(ACAD)/JS(Dr.SG)/2024

Date: 04, April 2024 Circular No. Acad-31/2024

Subject: CBSE Budding Authors Program 2024-25- reg.

Dear Principal

Please refer to Circular No: Acad-25/2024 Dated: 19.03.2024 about CBSE Reading Mission and the Initiatives 2024-2025, through which a series of activities have been introduced to facilitate and encourage reading habits among students and create a vibrant learning environment.

One of the activity under the CBSE Reading Mission is the CBSE Budding Authors Program which aims to ignite the creative spark within students by encouraging them to explore the art of storytelling. By writing and submitting short stories under this program, students have the exciting opportunity to express their imagination and ideas, with a chance to see their work published, handholded and an opportunity to meet renowned story-writers for children. This enriching experience not only hones their writing abilities but also nurtures their confidence and self-expression.

Category	Classes	Length of Submissions
I	Classes 5-6	500- 600 words
II	Classes 7-8	600- 900 words
III	Classes 9-10	1000- 1500 words


The students can submit their stories in Hindi or English in the following three categories:

Steps of the Program:

I. Registration

Timeline: 5th April – 15th May 2024

- The schools shall register their students for the CBSE Budding Authors Program at the link provided on the CBSE Academic website <u>https://cbseacademic.nic.in/</u> under Reading Mission Tab **between 5th April – 15th May 2024.** School can nominate a teacher as a nodal officer for registering students who are inclined to write stories. No limit is placed on the number of registrations from each school.
- A unique login ID and password will be generated for each student at the time of registration in the Budding Authors portal. The list of registered students will be available to the schools on the above portal as the Final Registration List.
- The schools are requested to keep a record of the IDs and passwords.









CENTRAL BOARD OF SECONDARY EDUCATION (An Autonomous Organisation Under the Ministry of Education, Govt. of India)

II. Online workshops

Timeline: 1st – 30th June 2024

- Webinars on the "Techniques of Writing" will be organized for the registered students by the experts through Webex.
- The Link and the schedule will be shared on the email ids mentioned at the time of registration.
- The students can develop/write their stories during the summer vacations.

III. Submission of stories

Timeline: 1st July – 15th August 2024

- The school will share the unique id and password with each student who have registered. The students will use it as login credentials for writing and submitting the stories on the technology platform.
- The link for writing and submitting the stories will be available on the CBSE Academic website under CBSE Reading Mission on 1st July 2024.
- The students may develop, edit and finally submit their entries till **15th August**, **2024**.
- All students who would successfully submit their created short story will get an online certificate of participation at the school's e-mail ID; once the final stories are e-published. Some suggestions and guidelines for creating the stories are at Annexure I.

IV. Evaluation and Publication


- The entries submitted by students in the Second Phase would be evaluated by a panel of experts.
- Shortlisted entries of each category will be provided editorial support to finalize their creation.
- Best entries selected at the national level will be e-published by CBSE as a collection of short stories for each category. **Terms and conditions for the participation is at Annexure II.**

For any query, you may send an email to cbse.reading.mission@cbseshiksha.in

All the Heads of Schools are requested to use this opportunity for promotion of Reading Mission in their schools and encourage maximum participation of students in the Budding Authors Program to promote reading and writing skills among students.

With best wishes.

(Dr. Joseph Emmanuel) **Director (Academics)**

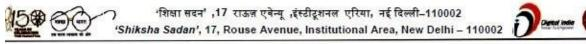




Copy to the respective Heads of Directorates, Organizations and Institutions as indicated below with a request to disseminate the information to all the schools under their jurisdiction:

- 1. The Commissioner, Kendriya Vidyalaya Sangathan, 18 Institutional Area, Shaheed JeetSingh Marg, New Delhi-16
- 2. The Commissioner, Navodaya Vidyalaya Samiti, B-15, Sector-62, Institutional Area,Noida-201309
- 3. The Secretary, Eklavya Model Residential Schools (EMRS), Ministry of Tribal Affairs, Government of India.
- 4. The Secretary, Sainik Schools Society, Room No. 101, D-1 Wing, Sena Bhawan, NewDelhi-110001.
- 5. The Chairman, Odisha Adarsha Vidyalaya Sangathan, N-1/9, Near Doordarshan Kendra, PO Sainik School Nayapalli, Bhubaneswar, Odhisha-751005.
- 6. The Director of Education, Directorate of Education, Govt. of NCT of Delhi, OldSecretariat, Delhi-110 054
- 7. The Director of Public Instructions (Schools), Union Territory Secretariat, Sector 9, Chandigarh-160017
- 8. The Director of Education, Govt. of Sikkim, Gangtok, Sikkim –737101
- 9. The Director of School Education, Govt. of Arunachal Pradesh, Itanagar –791 111
- 10. The Director of Education, Govt. of A&N Islands, Port Blair 744101
- 11. The Director of Education, S.I.E., CBSE Cell, VIP Road, Junglee Ghat, P.O. 744103, A&N Island
- 12. The Director, Central Tibetan School Administration, ESSESS Plaza, CommunityCentre, Sector 3, Rohini, Delhi
- 13. The Additional Director General of Army Education, A –Wing, Sena Bhawan, DHQ, PO,New Delhi-110001
- 14. The Secretary AWES, Integrated Headquarters of MoD (Army), FDRC Building No. 202, Shankar Vihar (Near APS), Delhi Cantt-110010
- 15. DS to Chairperson, CBSE
- 16. All Regional Directors/Regional Officers of CBSE with the request to send this circularto all the Heads of the affiliated schools of the Board in their respective regions
- 17. Secretary/Controller of Examinations/All Directors, CBSE
- 18. All Joint Secretary/ Deputy Secretary/ Assistant Secretary/PPS / Analyst, CBSE
- 19. All Head(s)/ In-Charge(s), Centre of Excellence, CBSE
- 20. In charge IT Unit with the request to put this Circular on the CBSE Academic Website
- 21. In-Charge, Library
- 22. The Head (Media & Public Relations), CBSE
- 23. Record File

Director (Academics)





Annexure I

Suggestions and Guidelines for Creating Stories

Writing a story is one of the most amazing, joyous and expressive things one can do. While developing up a story, there are several ingredients that are needed. They can be divided into three categories.

1. Story Elements

Most stories are made up of five elements to help determine whom the story is about, where it's set and how a story progresses. These elements are explained in detail below.

2. Story Structure

The structure of a story is its backbone. It is the order in which events flow within a story.

3. The Process:

The process of writing a story is different for each writer but broadly involves ideation, organization and structuring of an idea before building it into a story by using the various story elements.

1. Story Elements

There are five major **elements** to keep in mind while writing a story. They can also be used as broad guidelines for writers working on their story.

While these elements form a rough guide on how to write a story, not all elements have equal weightage in a story. Not having an element in a story does not necessarily mean that it would be a poor story. What is important is an understanding of which element(s)work best for a story and adequately presenting them.

These elements are:



Let's understand each element in a little more detail with examples from the famous Harry Potter series.

a. Characters: The person / people/ organisms /objects that are a part of the story.

For example, the main character in the popular Harry Potter series is Harry Potter. The sorting hat, which is an object, is also a character in the story.

'शिक्षा सदन' ,17 राऊज़ एवेन्यू ,इंस्टीटूशनल एरिया, नई दिल्ली–110002 'Shiksha Sadan', 17, Rouse Avenue, Institutional Area, New Delhi – 110002

केन्द्रीय माध्यमिक शिक्षा मंत्रालय. भारत सरकार के अधीन CENTRAL BOARD OF SECON (An Autonomous Organisation Under the Ministry	एक स्वायत्त संगठना आज़ादीका DARY EDUCATION अमृत महोत्सव
 A character can: be living or non-living have any gender or not have a gender at all! propel the story through their actions cause a problem solve a problem add a twist to the story be positive, negative, or neither 	A well-sketched character can have the following attributes: - looks and mannerisms - personality - traits - behaviour - attitudes

Characters in a story can also be divided into various groups according to their role in the story. Some of the broad categories include:

Primary characters: They are the one(s) not only experiencing all the events in the story but also heavily influencing how the story progresses. For readers, the story unfolds through the experiences of the main characters. Their arc forms an intricate part of the story.

Secondary characters: These characters are mainly defined through their interactions with the main characters. They too have their own arc and own ways of influencing the events in the story but in most cases, it is not as prominent as that of the main character. These characters can be used to build up the main character, criticize them, as a foil to them...the possibilities are endless.

Background characters: These characters contribute in many different ways to influence both the characters and the events in the story. They could help develop the story background, could be affected by an event in the story that could then set in motion the other events in the story, or could only have a single interaction with one of the main characters. They need not be as well developed as the main and side characters but they contribute to making the stories more believable.

b. Setting:

This is the environment in which the story takes place. The environment of the story gives us more information about the protagonist's worlds and their world views. For example, one of the main settings of the Harry Potter stories is their school, Hogwarts. Some other settings include Diagon Alley, The Forbidden Forest and Platform number nine and three quarters.

A setting can be: - a specific place, fantastical location, and/ or time-period	 A setting can be used to: Provide a backdrop for the story and the characters add more context and details to a story help the reader imagine the story better
---------------------------------------------------------------------------------------	---------------------------------------------------------------------------------------------------------------------------------------------------------------------------------------------------------------------------

c. Key Events:

This is the central plot of the story and can be of various types. It can be centered around one moment or a series of moments–an interruption of a pattern, a turning point, or an action–that disrupts the regular flow of events. This can be done in several forms, such as

'शिक्षा सदन' ,17 राऊज़ एवेन्यू ,इंस्टीटूशनल एरिया, नई दिल्ली-110002 'Shiksha Sadan', 17, Rouse Avenue, Institutional Area, New Delhi - 110002





a question raised in the story that would need to be answered by the end of the story or a conflict (internal or external) introduced that raises dramatic tension and would need to be resolved throughout the course of the story. All stories need not be dramatic or centered around a conflict, they could also be simple, slice-of-life stories that just describe an event or a day.

For example, in the first book of the Harry Potter series, Harry receiving letters from an unknown source, talking to a snake in the zoo, and going to Hogwarts disrupts how his life had been for the previous 11 years. The search for the sorcerer's stone and the associated events with it form the main plot of the book, with the confrontation between Harry and Voldermort and Harry's discovery of the stone being a resolution to the events of the first book and the beginning of the second book.

A story could also contain various subplots that contribute to the development of the main plot.

For example: While the main plot in the Harry Potter series is the conflict betweenVoldermort and Harry and the ideologies they represent, the entire series is filled with other developments that contribute to how the whole plot progresses, the relationship between the characters, the death of some important characters, the revelation of the motivation of some characters etc.

The key events of a story could be:

- An action or interaction that differently impacts the protagonist
- An event that impacts those around the protagonist
- A turning point that gives the story or the protagonist a purpose
- A solution or resolution which changes the story
- A discovery of some kind

d. Problem

This can be the disruption of events in the story that adversely impacts the characters or events in the story. How the characters interact with the problem influences the events in the story and how they take place.

For example: The petrification of the students in the second book of the Harry Potter series is a severe problem that almost leads to Hogwarts being closed down. Different characters react differently to this problem, the professors work to ensure the safety of the students, several students choose to prepare to go home, while Harry and Ron decide to go in search of the Basilisk and save Ginny. They all were posed with the same problem but how they reacted to it was what influenced how they experienced the problem. And as readers, since we experience the story through Harry's point of view, we experience his reaction to the problem.

The problem must:	The function of the problem is to:
 be presented such that it makes	 Move the story forward, acting like
sense in the context of the story.	a crossroads which allows for the
 Well set up and backed by the key	elements in the story to develop
events. It must have an impact.	further.

'शिक्षा सदन' ,17 राऊज़ एवेन्यू ,इंस्टीटूशनल एरिया, नई दिल्ली–110002 'Shiksha Sadan', 17, Rouse Avenue, Institutional Area, New Delhi – 110002







e. Resolution

The final element of a story answers the questions raised and resolves the problem/ issue that was faced by the characters thus far. In cases where the stories don't have a well defined plot or conflict, the resolution is the conclusion or the logical end of the story.


2. Story Structure

All stories have a beginning, middle and end that are made up of the key events that have been identified, and each of these sections highlight an important part of the plot. However, writers need not follow the order: some writers might choose to start from the end, and some might choose the middle. Structuring the story in advance helps ensure that the different components of the story are explained clearly.


Experiment with different forms of structuring to create a story structure that would be the most suitable for the story that's being told.

Here is a short exercise on story structuring:

1. Create a story where the narrative is structured around the time of day:



Graphic organisers are also a good way to plan a story. See this example.



फ्रोन/Telephone: 011-23211575, 23212603 वेंबसाहट/Website :<u>http://www.cbseacademic.nic.in</u>ई-मेल/e-mail: mailto:directoracad.cbse@nic.in.





Source: Stones2Milestones Edu Services Pvt Ltd.

Incorporate this diagram's prompts into the story by clearly defining the action, climax and the final solution to the conflict at the centre of a story.

3. From ideation to writing - the process

Every story starts with an idea or maybe multiple ideas that merge into one. The first step in the writing process is to select one core idea from which a story can grow. A great technique for this is brainstorming. Brainstorming allows you to record your initial thoughts and ideas.

Say, for example, you would like to write a story on the Indian cricket team winning the world cup. You can note down all your ideas in a graphic organizer, such as this one:

After you have an idea, you can flesh it out with details, which could include the story elements explained above. Once you have an idea in place, you can begin to work on the structure of the story and create a draft. Usually it takes multiple rounds and revisions before a story is finalised.



फ़ोन/Telephone: 011-23211575, 23212603 वेषमाहट/Website :<u>http://www.cbseacademic.nic.in</u>ई-मेल/e-mail: <u>mailto:directoracad.cbse@nic.in</u>.

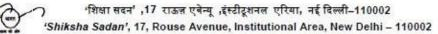


It is crucial to remember that the process of creating a story, from ideation to the final product, is not as straightforward as the explanation above indicates. Constantly going back and forth between the ideas and the structure, working and revising at every step and making decisions on what can work in the overall story and what has to be removed, is fundamental to the process of writing a story. While the linear process explained above can be used as a checkpoint to measure one's progress or set writing goals, the writer must never be afraid to go back to the drawing board and alter everything that they have set up if they feel it is necessary to do so for their story.

Suggestive Cues

Create a theme-based storyline based on these cues or your own ideas. Classes 5-6 (Word Limit: 500-600 words)

Theme	Story cues	Hero Story Element
	An alien ship lands in school during maths period.	Plot
Adventure	The school garden is being raided bysomeone who leaves behind square footprints. Investigate.	Characters and Problem
	On a trek, a mysterious sound leads one of you away. What do you do next.	Plot and Setting
Lovo (for poto	Monkeys appear in the lockdown in a building society.	Problem
Love (for pets, for nature, for your school, for yourself)	Someone is regularly bullying animalsin school. A gang of kids stand up to them.	Problem, Character
	A baby gets stuck in a locked house.Design a rescue scenario.	Problem, Setting
	A quarreling family meets a Kargil warhero in their building society.	Characters
Heroes around us	A child usually scared of the dark overcomes their fear in a crisis situation.	Characters, Setting, Solution
	A policewoman helps people in a newcity who are unable to speak the language.	Problem, Solution
	A failed invention suddenly finds new use.	Plot

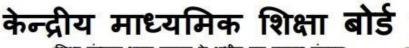






ØC

2年





शिक्षा मंत्रालय. भारत सरकार के अधीन एक स्वायत संगठन)

CENTRAL BOARD OF SECONDARY EDUCATION

(An Autonomous Organisation Under the Ministry of Education, Govt. of India)

	Two magnets are sucking up the world's energies. Only one child can save the planet using science.	Character, Problem, Solution
	It's 2025 and the world has no electricity. What will life be like?	Character, Problem, Solution
Science	Your friend makes a robot that does whatever you need. What do you make him do?	Character, Plot

Classes 7-8 (Word Limit: 500-600 words)

Themes	Story cues:	Hero Story Element
When I (A theme that makes you fantasize or imagine about a certain point in time)	When I found ancient treasure buried in my school playground.	Plot, Problem, Solution
When I (A theme that makes you fantasize or imagine about a certain point in time)	When I dialed 100 by mistake and the police came rushing to my house.	Plot
When I (A theme that makes you fantasize or imagine about a certain point in time)	When I got to be the Prime Minister of India for a day.	Problem, Solution
When I (A theme that makes you fantasize or imagine about a certain point in time)	When I had to host a foreign exchange student from Spain at my house.	Characters
Weird and Whacky (All things out of the ordinary)	A strange island forms in your bathroom. What can be done?	Character, Problem, Solution
Weird and Whacky (All things out of the ordinary)	My upside-down day, when I went to work and my mom went to school (in my classroom.)	Plot
Weird and Whacky (All things out of the ordinary)	Zombies take over your school while you are playing a game of zombies.	Character, Plot, Problem, Solution
Weird and Whacky (All things out of the ordinary)	You are in the forest when you come face to face with the snow dragon: an adorable, furry, and surprisingly tiny creature who breathes fire.	Plot

) 'शिक्षा सदन' ,17 राऊज़ एवेन्यू ,इंस्टीटूशनल एरिया, नई दिल्ली–110002 'Shiksha Sadan', 17, Rouse Avenue, Institutional Area, New Delhi – 110002









शिक्षा मंत्रालय. भारत सरकार के अधीन एक स्वायत संगठन)

CENTRAL BOARD OF SECONDARY EDUCATION

(An Autonomous Organisation Under the Ministry of Education, Govt. of India)

Kindness	A poacher who has a change of heart and devotes their life to helping animals.	Character
Kindness	A friend forgives another who makes a rash mistake, and what happens when the tables are turned.	Characters, Problem, Solution
Kindness	Being kind is hard, but worth it.	Problem, Solution
Self-confidence	Someone who always loses races but participates in them again and again.	Character (traits)
Self-confidence	I was terrified. Butterflies filled my stomach. But I took a deep breath and finally stepped out onto the stage	Character (traits/actions), problem, solution
Self-confidence	When I say it, I do it	Character, Problem, Solution
Self-confidence	One day a 14 year old teenager wakes up and realizes that they are 22.	Plot

Classes 9-10 (Word Limit: 1000-1500 words)

Themes	Story cues:	Hero Story Element
War and Peace	How a town rebuilds itself after war	Characters, Plot, Problem, Solution
War and Peace	There are two major groups of people who live on a mythical planet, the water people and the land people. Can they learn to co-exist peacefully when the lines start blurring?	Plot, Problem, Solution
War and Peace	Write a story about a child your age, and their contribution to an important event in India's struggle for independence.	Character, Plot
Fantasy (All things out of the ordinary)	You are at a Coin Show when you meet a coin dealer who specializes in collecting mythical currencies.	Character (appearance, traits, attitudes)
Fantasy (All things out of the ordinary)	Ghostly creatures have taken over a school.	Plot, Character

'शिक्षा सदन', 17 राऊज एवेन्यू, इंस्टीटूशनल एरिया, नई दिल्ली–110002
 'Shiksha Sadan', 17, Rouse Avenue, Institutional Area, New Delhi – 110002










CENTRAL BOARD OF SECONDARY EDUCATION

(An Autonomous Organisation Under the Ministry of Education, Govt. of India)

Fantasy (All things out of the ordinary)	The world has turned upside down, bats are sitting and humans are hanging by their toes. Mice are going to the office and cats are hiding in holes. How would a human being live in this world?	Plot, Problem, Solution
The (not so distant) Future	A typical day in 2030.	Problem, Solution
The (not so distant) Future	You see a cake in a photo, and can suddenly taste it. Is this a dream, or technology?	Plot
The (not so distant) Future	The adventures of my 3D printed car.	Character, Plot







(An Autonomous Organisation Under the Ministry of Education, Govt. of India)

Annexure II

Terms and Conditions (for participation)

- Students are expected to submit an original, unpublished short story written in English or Hindi. This shall be certified by the head if the school. Plagiarism check and Principal recommendations would be taken before the winners are published.
- Budding authors may submit short stories on all themes (all styles, genres, and types of writing) in compliance with the content guidelines of the CBSE Budding Authors Program.
- Registration and submissions are to be made on the technology platform only.
- There is **NO FEE** for participation.
- Stories submitted will be licensed under the CC BY4.0 license <u>https://creativecommons.org/licenses/by/4.0/</u>. Copyright remains with the author but CBSE reserves the right to be the first to publish the selected works.
- Submissions will be judged on **literary merit**, **originality and readability**. All final decisions rest with CBSE.

XXXXX

